Governor Ducey's

Council on Child Safety and Family Empowerment

March 14, 2019

Governor's Executive Tower 2nd Floor Conference Room







FOSTERING ADVOCATES Youth. Speak. Change. ARIZONA





Fostering Advocates Arizona is guided by young adults who have experienced foster care. It's our goal to ensure all young people have the information, resources and support they need to successfully transition into adulthood.



Young Adult Leadership Board

























www.fosteringadvocatesarizona.org



2019 Fostering Advocates: What We Do!





Public Policy And Advocacy











Resource Library











Workshops, Trainings and Presentations









Successes

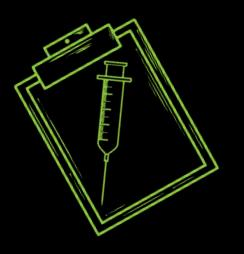
Tuition Waiver

Young Adult Transitional Insurance (AHCCCS)

Normalcy

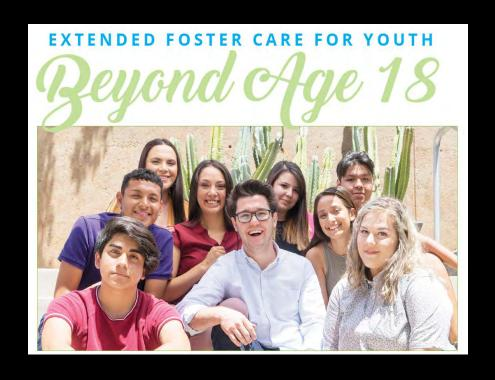
Training







Extended Foster Care

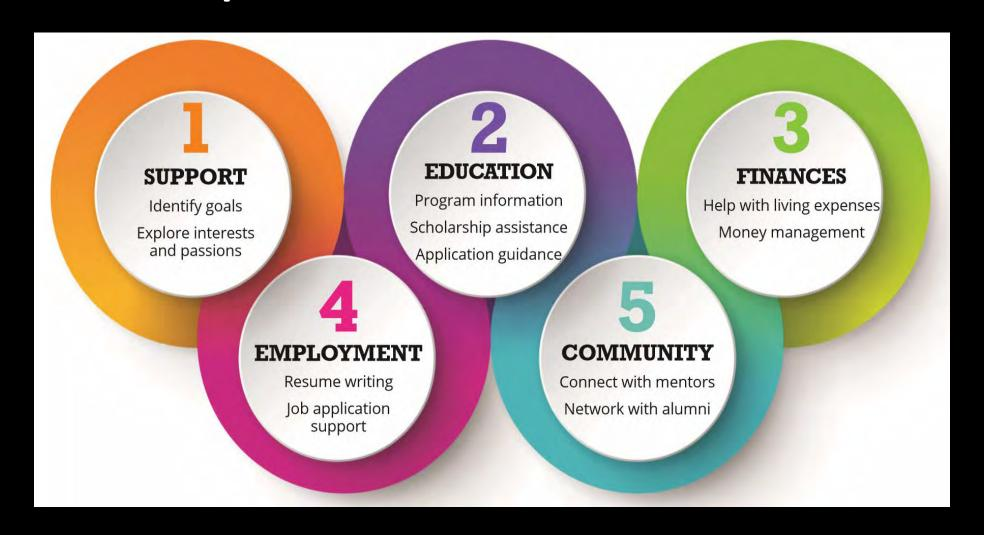


More than 900 young adults age out without legal permanency

Young people are more successful with extended care



Top 5 Benefits of Extended Care





Recommendations

- Increase DCS Case Specialist Accessibility & Expertise
- Allow Young Adults to Evolve & Grow



Recommendations

- Expand Available Affordable Housing Options
- Raise the Independent Living Subsidy Payment
- Adjust Re-Entry Policies



Thank You!



www.fosteringadvocatesarizona.org

Governor Ducey's

Council on Child Safety and Family Empowerment

March 14, 2019

Governor's Executive Tower 2nd Floor Conference Room





CHILD SAFETY AND FAMILY MEETING
CHILD SAFETY AND FOUND IN THE PROPERTY OF THE PARTY OF THE PARTY

Healthy Families Arizona
Presented by Rebecca Ruffner

Arizona is a Leader in HF America

A Proud Legacy of Success for Families and Young Children

Since 1991, Healthy Families Arizona (HFAz) has been supporting new parents who face substantial challenges in raising healthy infants and toddlers.

In 2001, Arizona had the first state system in the country accredited by Healthy Families America. HFAz has been re-accredited three times since.



Over 2 Decades of Strong Outcomes






Including:

- Healthy child development
- Safety of the home
- Positive parenting
- Family selfsufficiency
 ... for thousands of
 young families whose
 lives are full of
 potent risk factors.



From Pilots to State System



- 1991 Prevent Child Abuse
 America looks to Hawaii Healthy
 Start to address rising rates of infant abuse and neglect in US
- 1992 Arizona launches first
 Healthy Families pilots in
 Prescott and Tucson, funded by
 DES Child Abuse Prevention
 Fund
- 1993 Healthy Families Az expands to more communities; designated a "promising program" by national researchers



We Grew and Grew!





Two Decades of Arizona Research

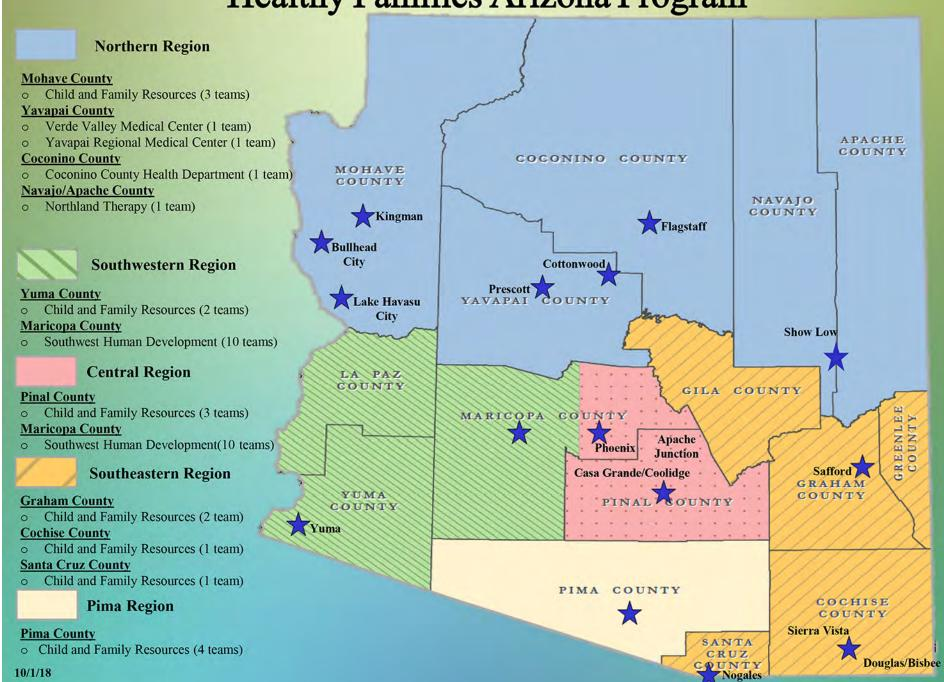




Healthy Families in 2018



Healthy Families Arizona Program



Overcoming the Forces of Risk





Risk Factors for Mothers

	Prenatal	Postnatal	AZ Rates
Teen Births (19 years or less)	14.8%	11.4%	7.0%
Births to Single Parents	68.8%	72.2%	48.2%
Less Than High School Education	32.2%	32.5%	17.8%
Not Employed	69.3%	73.6%	33.9%
No Health Insurance	6.4%	8.7%	5.2%
Receives AHCCCS	81.8%	78.5%	52.3%
Late or No Prenatal Care	23.6%	34.2%	8.2%
Median Yearly Income	\$12,000	\$13,200	\$56,581

Healthy Families Arizona Evaluation Report Highlights 2018, LeCroy & Milligan Associates Inc.




Preventing ACEs






ACEs Disrupt Healthy Development

Early abuse and neglect disrupts brain circuitry, leading to social and emotional impairments, high-risk behaviors as adolescents, adult disease and early death



Attachment is a Protective Factor

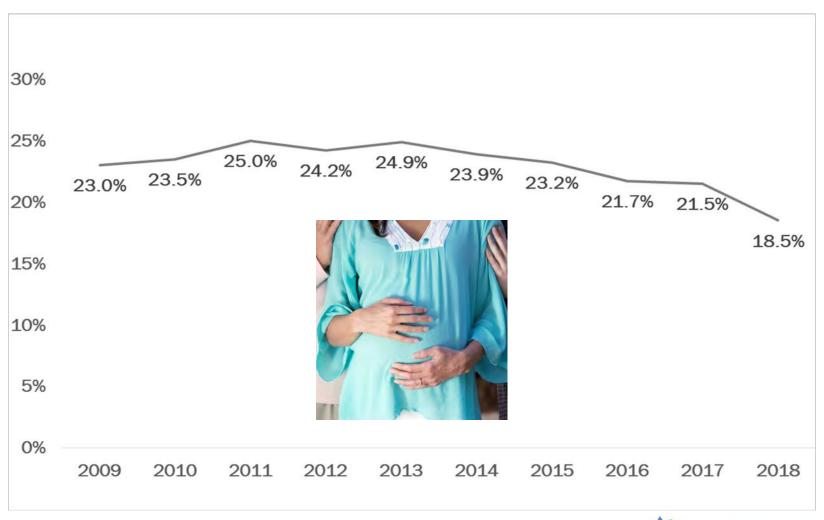
Infants who don't have a secure attachment with a primary caregiver in the first year of life may suffer from emotional and cognitive disruptions in their development



 Lack of a safe, stable, nurturing family leaves young children vulnerable to the cradle-to-prison pipeline



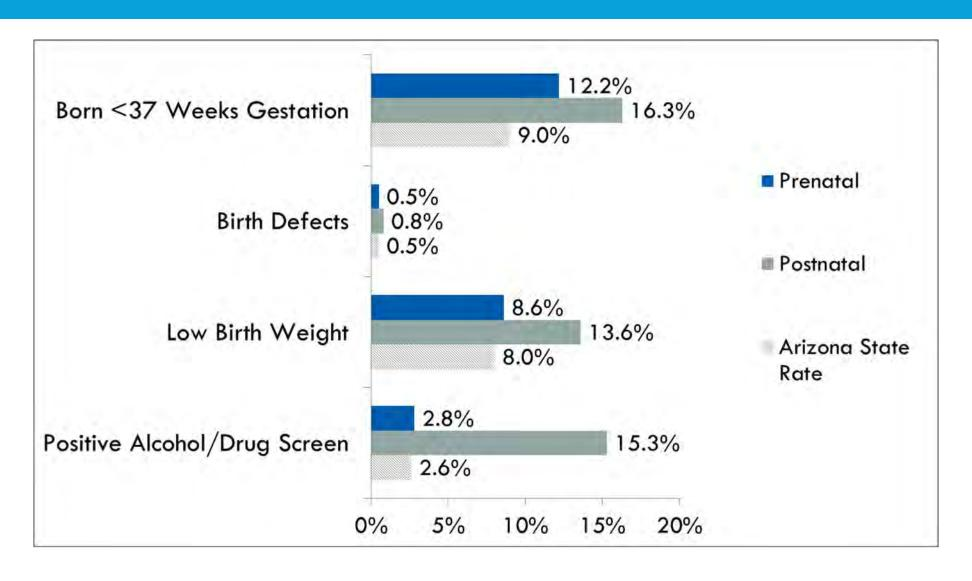
Parents Enrolled Prenatally



Healthy Families Arizona Evaluation Report Highlights 2018, LeCroy & Milligan Associates Inc.

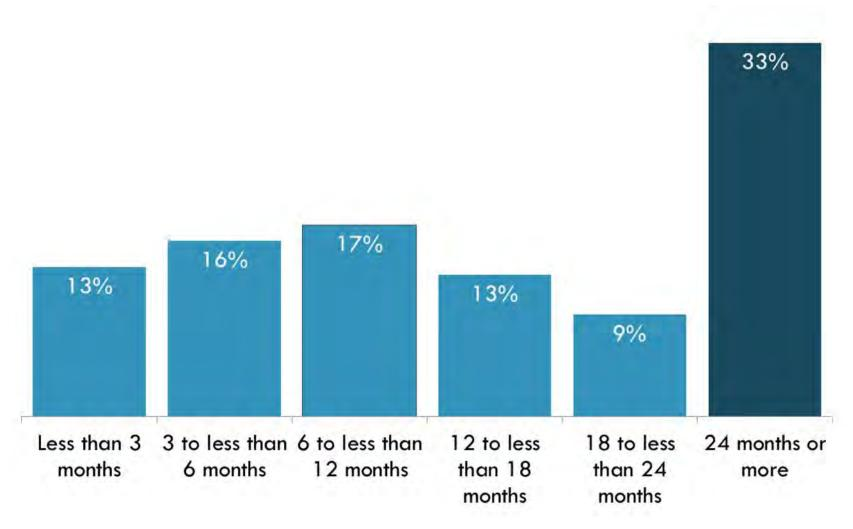


Infant Risk Factors





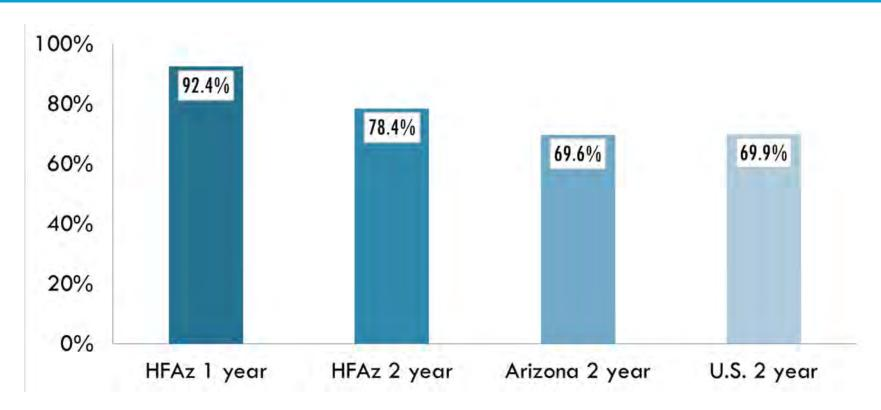
Most Families Stay 2 Years



Healthy Families Arizona Evaluation Report Highlights 2018, LeCroy & Milligan Associates Inc.



Immunization Rates High



The Healthy Families Arizona immunization rates for both 1- and 2-year-olds has increased approximately 2 percentage points since last year.



Developmental Screening

PERCENT SCREENED



PERCENT ASSESSED DELAYED



Healthy Families Arizona Evaluation Report Highlights 2018, LeCroy & Milligan Associates Inc.



Child and Family Outcomes

Healthy Families Parenting Inventory (HFPI)

Parents in Healthy Families report significant changes at 6 and 12 months in:

- Improved home environment
- Improved use of resources
- Improved parent/child behavior
- Increased parenting efficacy
- Improved problem-solving
- Increased personal care
- Commitment to parenting roles
- Reduced maternal depression
- Social support (at 6 months)



Overall improvement at 6 and 12 months



Healthy Families Az Faces Challenges

- Currently no investment of state dollars (\$12M cut 2009)
- Loss of \$3M Sept. 30, 2019 (IVE waiver ends)
- Would result in fewer families served in FY 2020, layoffs of trained staff
- At a cost of approximately \$3,500 per family per year, HFAz is cost-effective in the short and long term for Arizona



Summary



- HFAz engages parents who need and want help keeping their babies safe and healthy
- Over two decades of positive outcomes for thousands of families
- Meets or exceeds 95% non-abuse rate annually
- Prevents ACEs, builds healthy brain circuitry for infants and toddlers

Healthy Families Arizona Evaluation Report Highlights 2018, LeCroy & Milligan Associates Inc.



Governor Ducey's

Council on Child Safety and Family Empowerment

March 14, 2019

Governor's Executive Tower 2nd Floor Conference Room





Supporting Resilience for the Very Young: Building a Trauma Informed System of Child Care in Arizona

ROSE PHILLIPS, SOUTHWEST HUMAN DEVELOPMENT GINGER SANDWEG, FIRST THINGS FIRST, MICHAEL WISEHART, DES, CHILD CARE ADMINISTRATION

Overview

- Trauma in Early Childhood
- Expulsion and Suspensions from Child Care
- Quality Child Care Supports Trauma Informed Approach
- * AZ's Progress toward a trauma informed child care system

Supporting Quality and Trauma Informed Child Care

First Things First

- Quality First Coaching
- Mental Health Consultation (Smart Support)
- Inclusion for Children with Delays
- Scholarships

DES CCA Expulsion Prevention Program

Challenges and Barriers

- **♦** FTF
- Mental Health Consultation
- **DCS**
- **DES**

DCS Childcare

60% of children in DCS custody are placed in 5% of the available childcare centers in Maricopa County

- 113 childcare centers
- Only 27 of these have mental health consultation available to them

37% of children in DCS custody are in Quality-rated childcare centers

There is no mental health consultation available in the West Valley or Pima County

4 out of the top 5 zip codes for placement of children 0-5 are in these areas

FY2020 Executive Recommendation

Request: The Executive Budget includes an increase in funding for the DES child care subsidy program to increase the child care subsidy rate and to serve children on the waitlist.

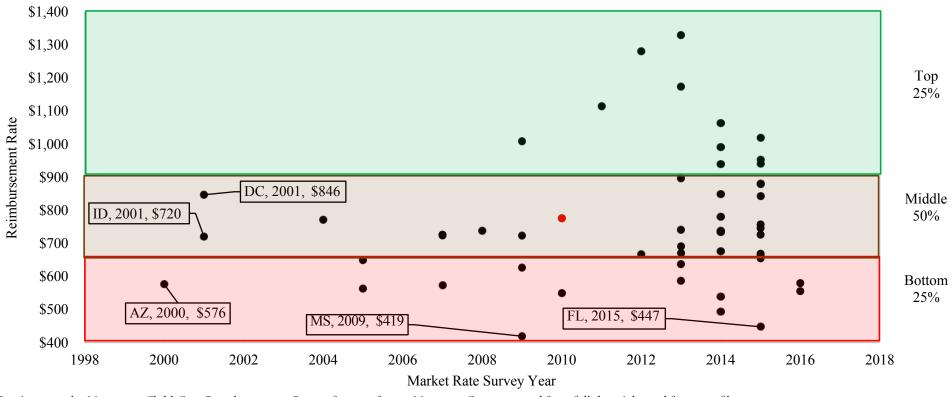
The additional funding will:

- Serve approximately 400 DES children per month from the waitlist and increase the average child care subsidy
 - rate from \$365 per month to \$438 per month.
- Increase the average DCS child care subsidy rate by 16%, from \$406 per month to \$470 per month, for approximately 10,000 children in foster care.

Initiative	Children Served	Projected Monthly Cost	Increase from (Total Annual Cost	
		Wonting Cost	Dollars	Percentage	
Addl. Authorizations from Waitlist	5,268	\$428	\$73	20%	\$27,100,000
Increase to DES Provider Rate	23,744	\$438	\$73	20%	\$19,300,000
Increase to DCS Provider Rate	9,761	\$470	\$64	16%	\$7,400,000
Tiered Reimbursement	-	9	-	-	\$2,000,000

Rates Comparison

Maximum Child Care Reimbursement Rates by State ¹



¹ For Arizona, the Maximum Child Care Reimbursement Rate is for an infant in Maricopa County served for a full day. Adjusted for cost of living

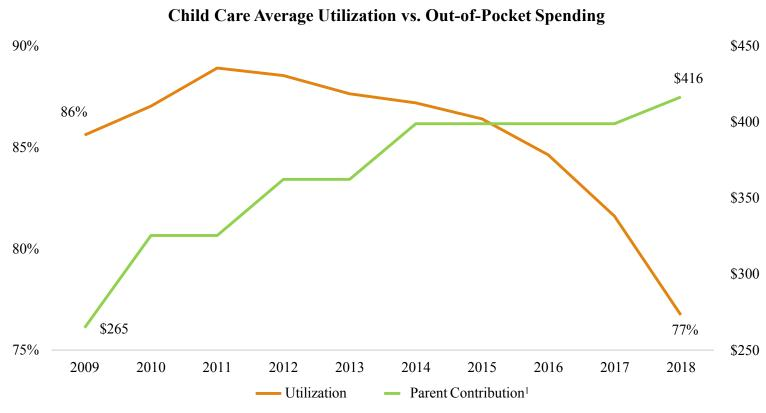
Child Care Subsidy Utilization

The percentage of authorized children that are receiving child care services

While authorizations have increased, utilization has been steadily declining since 2014 among all populations.

Factors for decreased utilization:

- Rates: clients pay the difference
- Proximity to providers and transportation accessibility
- Provider capacity



^{1.} Parent Contribution based on rates for an infant enrolled in full-time care in Maricopa County

Reimbursement Rate

Reimbursement Rates are intended to ensure affordable access to care

- Rates are based on the Market Rate Survey (MRS) which is conducted every two years
- Current DES rates are based on the MRS conducted in 2000

Factors that impact the reimbursement rates include the age of the child, provider type, geographic region, and use of childcare (full or half day)

Licsened Center				
Daily Rate				
Age Group	75th percentile of 2000 MRS		Median of 2010 MRS	
0-1yr	\$	30.20	\$	40.80
1 yr < 3 yrs	\$	26.60	\$	36.74
3yr <6yrs	\$	23.80	\$	32.00
6yrs < 13yrs	\$	23.40	\$	28.00

Group Home Daily Rate				
Age Group	75th percentile of 2000 MRS		Median of 2010 MRS	
0-1yr	\$	24.00	\$	28.00
1yr < 3yrs	\$	22.00	\$	26.00
3yr <6yrs	\$	20.00	\$	25.00
6yrs < 13yrs	\$	18.00	\$	22.00

^{*}Maximum daily reimbursement rates for full day infant care in Maricopa County

Governor Ducey's

Council on Child Safety and Family Empowerment

March 14, 2019

Governor's Executive Tower 2nd Floor Conference Room



