

Arizona Parents Commission on Drug Education and Prevention Governor's Office of Youth, Faith and Family

YEAR THREE EVALUATION REPORT

Jane Dowling, PhD Lyra Contreras, MPH Wellington Consulting Group, Ltd.

Annual Performance Measures

Directly Impacted # of Materials Disseminated 491,248 26,702 Youth 6,735 Adults # of Events Conducted 1,464 **#** Indirectly Impacted 415,887 Youth 1,712,868 Adults 2,908,463 Unknown

Evaluation Overview

Process evaluation designed to include an analysis and monitoring of each grantee's process of creating and implementing a Parenting Program.

Outcome evaluation designed to measure the overall effectiveness of each program in meeting its goals and objectives in the context of insights gained from the process evaluation as well as looking at the target outcomes across all the sites.

Process Evaluation



Web-Based System

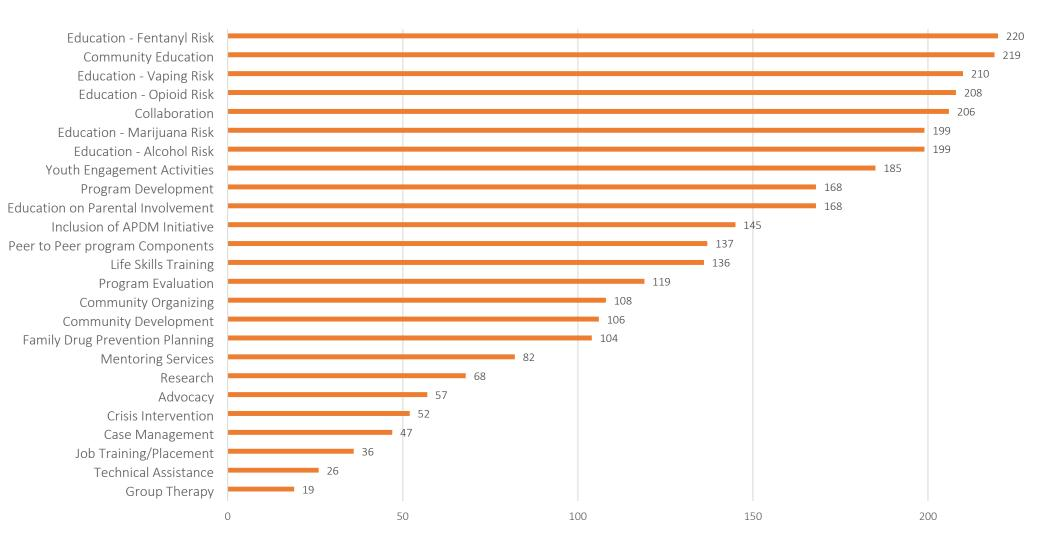
Monthly Process Report Number served Challenges/successes Plans to overcome challenges Family engagement activities

窠

Standard Fidelity Survey

For evidence-based programs

Types of Services & Activities Implemented: All Agencies Combined



250

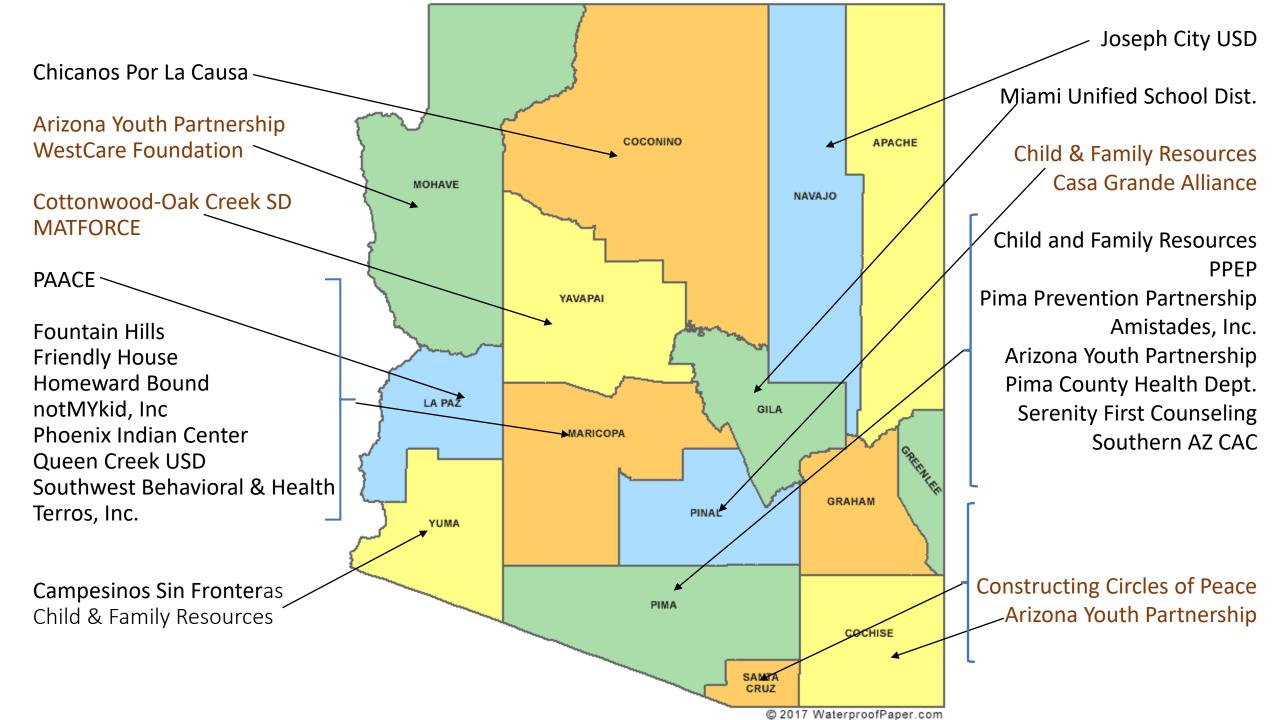
Influencing Factors	# of Agencies	# of Challenge Comments	# of Success Comments
Participation	19	23	32
Recruitment	19	19	50
Scheduling	17	26	16
COVID	14	48	1
Program resources	14	5	23
Collaboration	12	2	28
Staffing	12	24	16
Change in platform	7	10	9
Programming issues	7	10	2
Retention	7	2	16
Adverse events	5	4	3
Professional development opportunities	4	1	3
General communication	3	1	4
Communication with family	1	0	2
Community events	1	0	2

Risk Factors influencing Parenting Program

	% of Total
Risk Factor	Agencies
Poor Parent/Youth Communication	67%
Family Conflict	63%
Poor Family Management	52%
Youth Attitudes Favorable to Drug Use	48%
Parent Attitudes Favorable to Drug Use	44%
Perceived Risk of Drug use	44%
Lack of Family Cohesion	44%
Knowledge of Risk/Harm of Youth Substance Use	41%
Lack of Family Attachment / Involvement	33%
Family Stress	22%
Knowledge of Trauma and Substance Abuse	11%

Process Cross Site: Area Served

- 12 Arizona counties
- 31% Maricopa County
- 28% Pima County



Process Cross Site: Diversity

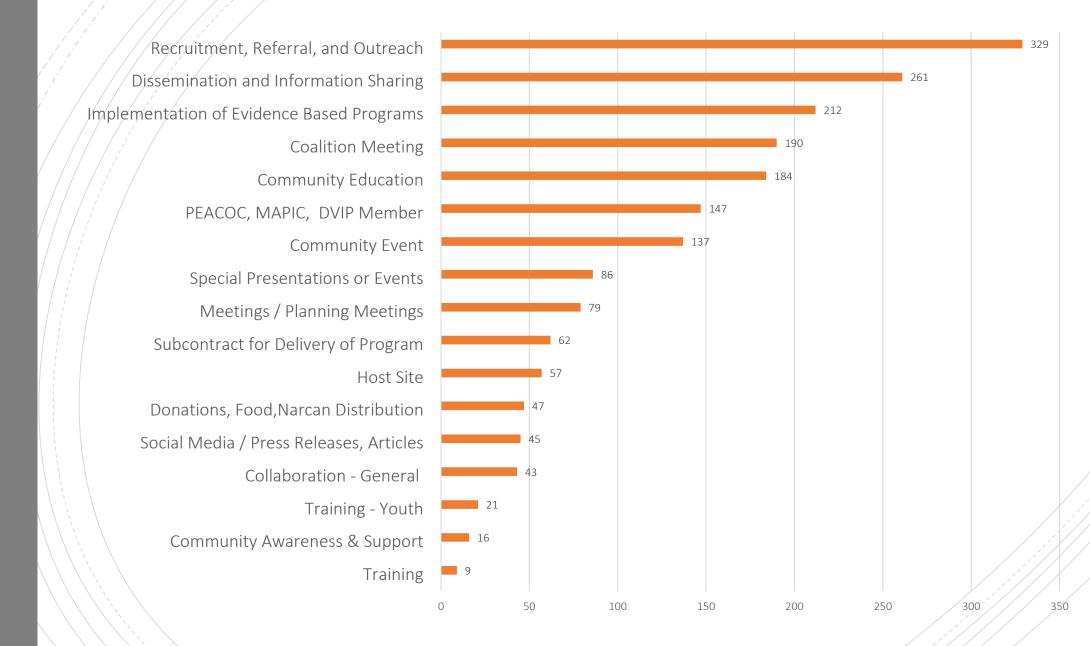
- 45% female, 36% male, 19% other
- 19% 0 12 years
- 54% 13 17 years
- 20% over 18 years old
- 6% age unknown

- 3% Black
- 4% Native American
- 2% Asian
- 46% White
- 1% Pac Is/Hawaiian
- 13% Other
- 5% More than one race
- 26% Unknown
- 27% Hispanic

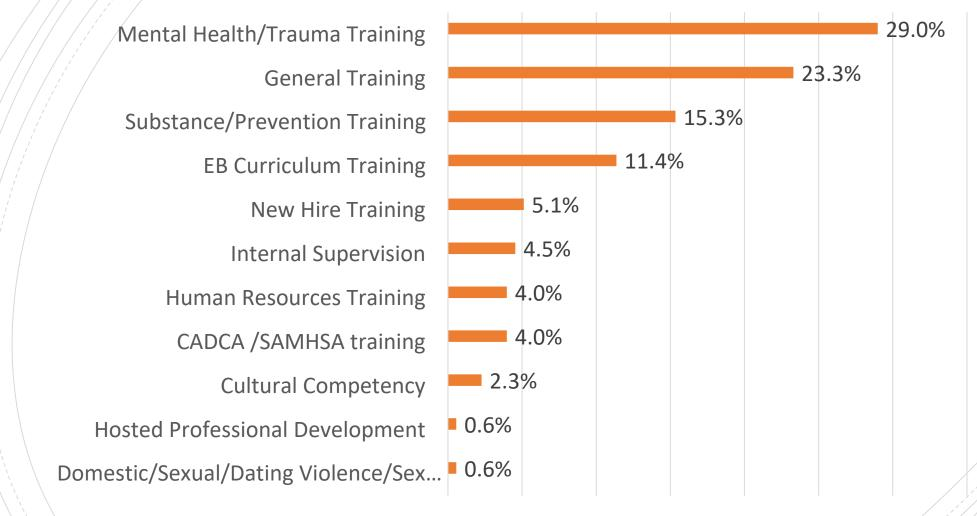
Other Cross Site Areas

- Common outreach and recruitment
- Type of collaboration with agencies/entities
- Type of Trauma Informed Care approaches implemented
- Type of workforce development activities implemented

Frequency of Collaborations by Type (N=26)



Type of Workforce Development by Percentage of Trainings Conducted (N=23)



0.0% 5.0% 10.0% 15.0% 20.0% 25.0% 30.0% 35.0%

Examples of Trauma Informed Care Approaches being Implemented

- The staff brought a guest speaker, who presented on the "Trauma Informed Care" to program parent participants. After the session, a parent expressed to staff how trauma affected them and the way they would react to certain things.
- We have a part of the program where we explain how trauma impacts our decisions and behaviors and then we spend 15 minutes at the end of sessions allowing participants to ask us questions about the impact of trauma and how to cope and move forward as they reunite with their families/children.
- Our Executive Director is a certified ACE's trainer and board member of the AZ ACE's consortium. Staff members are guided and supported by utilizing a reflective supervision model and have ongoing opportunities to learn and practice trauma-informed care.
- All staff involved with the implementation of this program are certified trauma support specialists through the Arizona Trauma Institute.
- The prevention team received a 2-day Trauma Informed Primary Prevention training.
- Our staff enter every session/encounter with the assumption that everyone experiences trauma, but most importantly, we make no assumptions about what we think will or will not be traumatic to a person.
- School-Based Counseling services are a Tier 3 program to reach students that need extra support including services related to trauma and crisis. We utilized EMPACT for mobile crisis units to meet with students in crisis and conducted Threat Assessments.
- Our team closely monitors the Zoom chat box and Facebook Live comments if we needed to refer for services related to trauma or that indicated a need for follow-up.

Outcome Evaluation

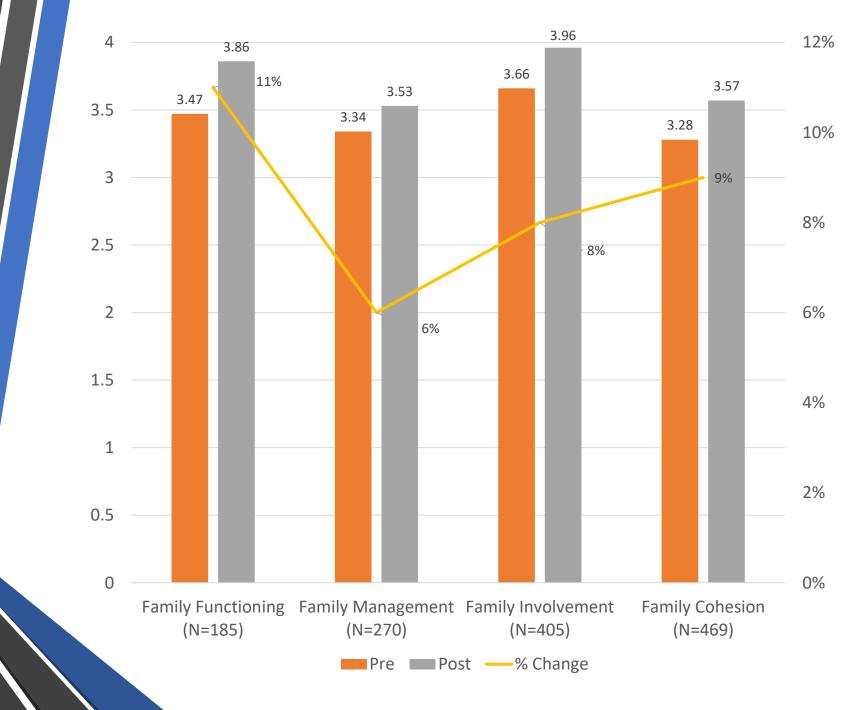
Parent and Youth Surveys

Quarterly Reports

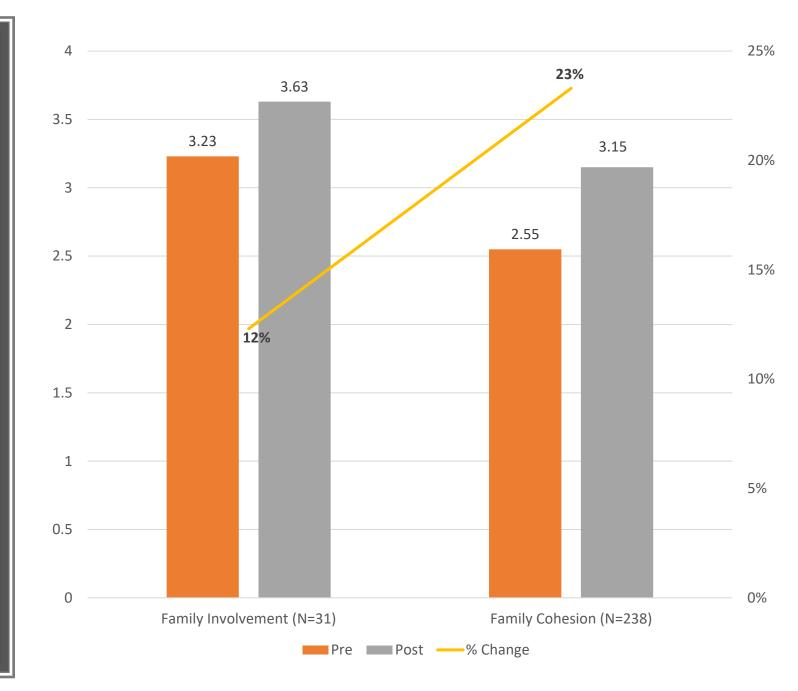
Annual Individual Reports

Annual Aggregate Report

What impact do the evidencebased Parent Programs have on family functioning, family management skills, family involvement,& family cohesion?



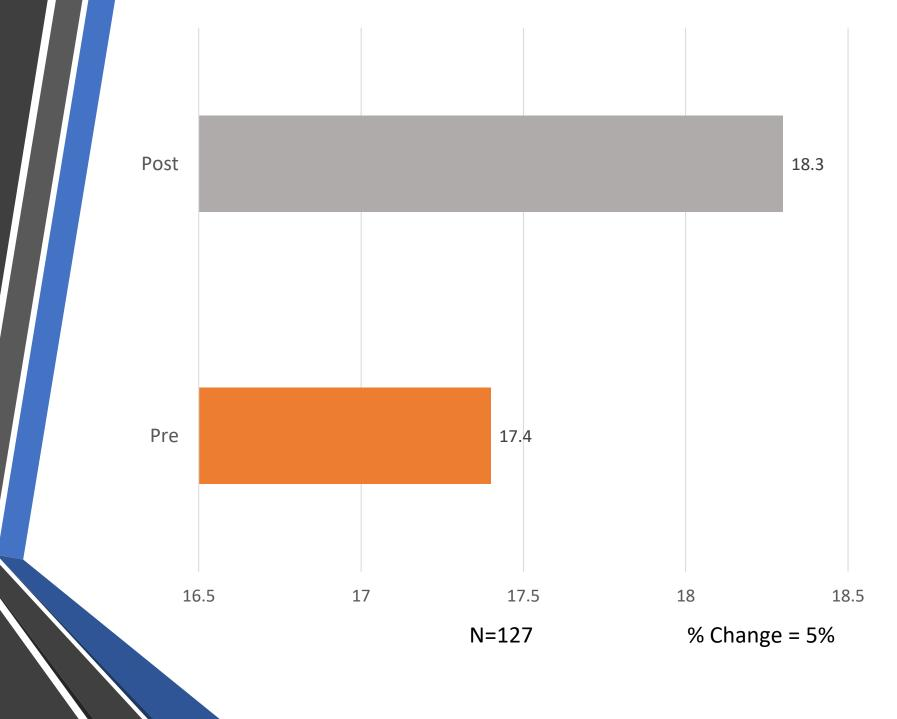
Youth Engagement Activities: Perception of Family Cohesion & Family Involvement



Parent comments...

- The activities helped me with the relationship with my nephews. I really like the activity of praising. How a compliment can make such a big change in a person.
- This program helped my family to open up more about topics covered. Also to make efforts to bond more as a family.
- I am better able to understand where behavior comes from and the guide accordingly. I am encouraging my daughter to participate as well now that she is a mother.
- I learned so much about child development, more effective ways to respond and strategies to utilize to help my child reach their potential.
- My parenting has improved, less yelling from me! Much happier kids.
- These classes help one as a parent to analyze and see the areas in which we are failing and to understand that many times our children act in a certain way since one as a parent does not give them the guidance they need to make better decisions. Thank you for giving us the tools to learn to be better parents.
- I was a very dictatorial father with my children and I understood that he is not healthy and that I needed to change the way I speak to them and listen to him more.

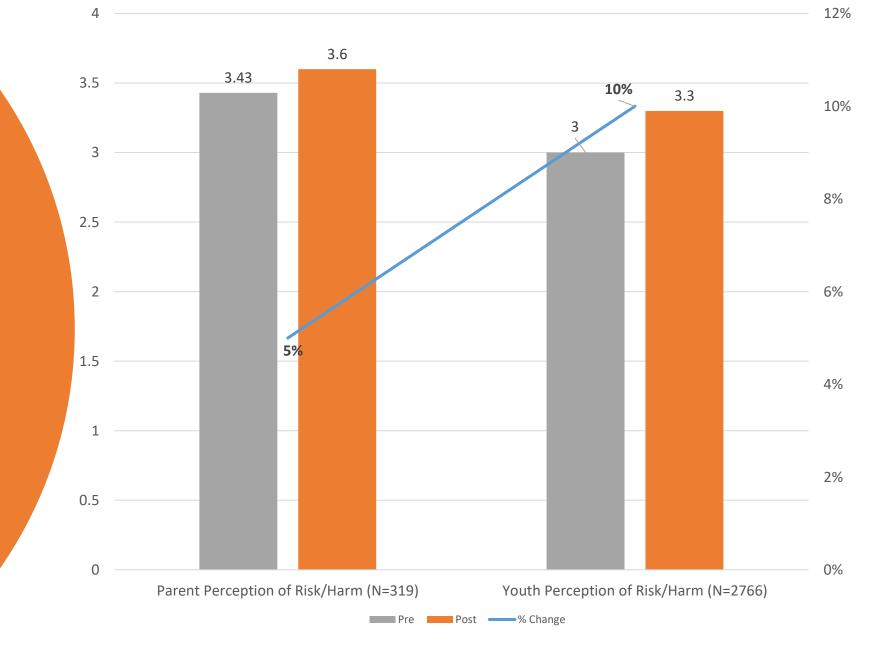
What impact do the evidencebased programs have on parental stress?



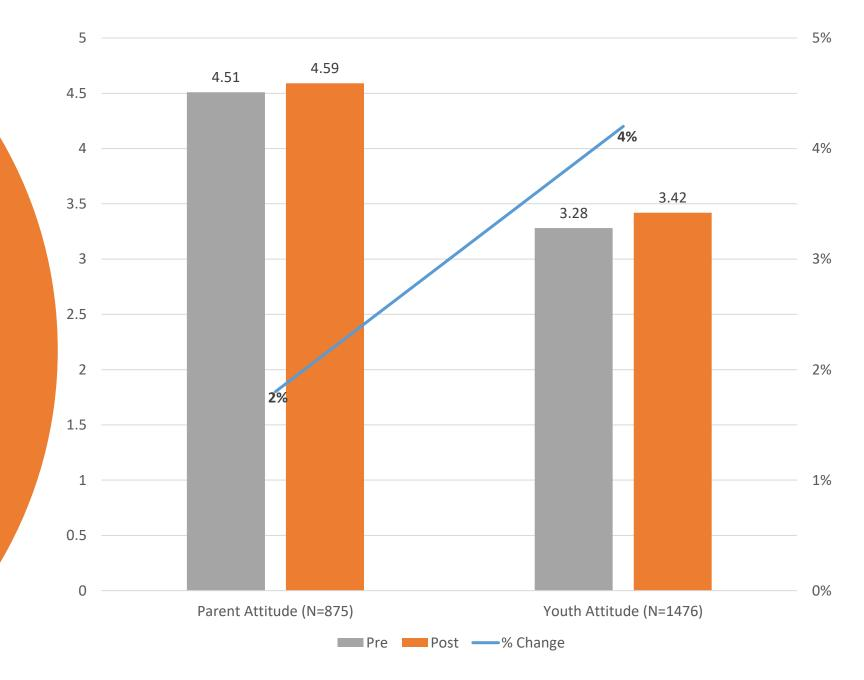
Parent comments...

- Well, personally, it has helped me to manage stress with my children, dealing with it every day, practicing rules, communication and connection with them and bases that will serve me in the future with my children.
- All the classes were very good I would like them to give classes on stress
- I liked the part on ACEs, toxic stress, trauma, knowing I have been stuck in this toxic stress.
- I would like to go more in depth about the toxic stress and more interaction.
- Good overview of distinctions between toxic stress, trauma, and substance abuse.
 Statistics were eye-opening.
- I am grateful for being able to be in the program. It has helped me to stay a little calmer. I have learned many values as a family. I loved the attention chart of my 7-year-old daughter, but as she grows, the teaching that they taught me in the program will help me.
- It has been very helpful especially in these times of stress
- More communication with children and the issue of stress was very good

What impact do the evidencebased programs have on parental/ youth perception of the serious risk and health problems of alcohol and substance use?



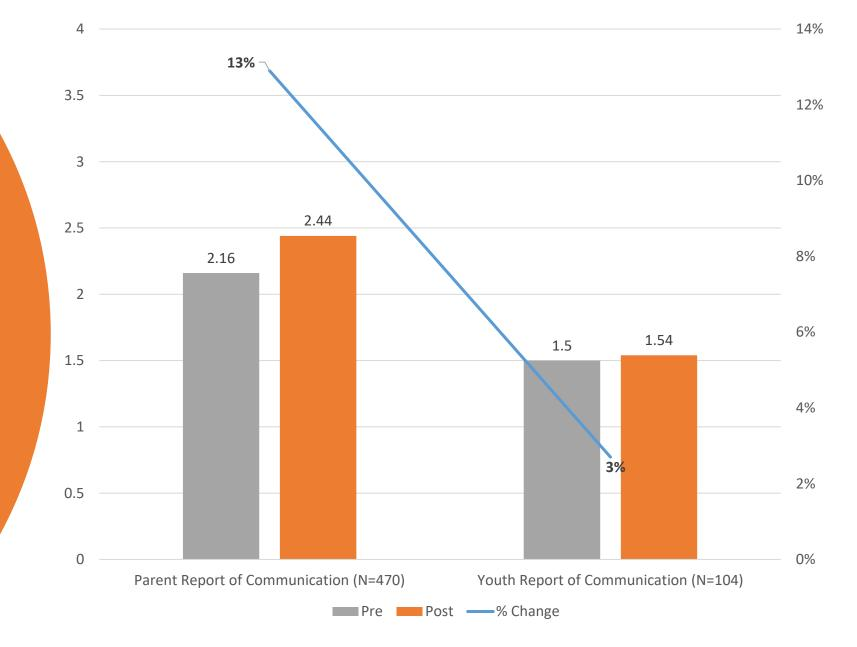
What impact do the evidence-based programs have on parental/youth attitudes towards underage drinking, binge drinking, and illegal drug use?



Parent Comments on Risk/Harm & Attitudes...

- I liked how the program and facilitator helped me to realize the real dangers that are affecting children today and now that I am aware I can keep a better eye out for any warning signs.
- I learned that many medications that we have at home are highly dangerous.
- I was impacted by the issue of drugs and the outbreak in adolescents.
- It has made me see things differently. The way young people view drugs and alcohol is different from us adults.
- Learned more of different various forms of e-cigarettes. Research more.
- I am not a parent, but I really enjoyed the class and learned a ton from it. With this new information I am able to bring awareness to my siblings to help prevent any drug or alcohol abuse in the future.
- With this new knowledge, I can bring awareness in my own home to my family. It will help me notice things in my family, as well as help my family avoid these substances in the future.

What impact do the evidence-based/ evidence informed programs have on parent child communication about alcohol and drug use?



Parent Comments on Parent-Child Communication...

- I have more confidence in being able to do better with my children I learned ways and to be patient and learned to improve my attitude towards them. Be more in communication with my children to solve problems that arise as a family. We have more confidence.
- It helps creating and strengthening family ties and loving interaction between family members. Helps to understand and develop the appropriate dynamics to find and establish communication.
- It helps me get clearer ideas on how to talk about drugs.
- It has helped me a lot with my children with communication and helping them solve problems.
- It helped me to set clear rules and routines for my children, to improve communication with them, to be more patient and tolerant.
- I have the time to spend with my children give them time each. Have more communication between family and get to know each other more. Know what you need from others.

Summary of Outcome Results

	N	Targe	Target Outcome	
		Met	Not Met	
Family functioning	9	44%	56%	
Family management	7	29%	71%	
Family involvement: Adult	10	30%	70%	
Family involvement: Youth	3	33%	67%	
Family conflict	7	14%	86%	
Family cohesion: Adult	7	43%	57%	
Family cohesion: Youth	5	71%	29%	
Parental stress	8	50%	50%	

Summary of Outcome Results

	N	N Target Outcome	
		Met	Not Met
Parental stress	8	50%	50%
Perception of risk/harm: Adult	14	43%	57%
Perception of risk/harm: Youth	23	65%	35%
Attitude toward youth substance use: Adult	13	8%	92%
Attitude toward youth substance use: Youth	15	53%	47%
Parent child-communication: Adult	4	25%	75%
Parent child-communication: Youth	21	76%	24%

Program Satisfaction

How would you rate the way the class was conducted?	Mean N=482
The opportunity to exchange ideas	4.70
The opportunity to ask questions during the class	4.76
The materials provided during the class	4.71
The knowledge and experience of the group leaders/facilitators	4.82
The skills of the group leaders/facilitators to conduct the class	4.86
Aggregate Average	4.77

Parent Comments: Support Needs

27% of parent comments were directed at the need stated by the parents to practice what they have learned in class.

13% requested specific topics – ideas for families/pro social activities, how to communicate, social media addiction, more examples for parents, more information on alcohol and drugs

8% made comments related to needing support external to class (i.e., support groups, spousal support, more resources in community for families, behavioral health, counseling, substance abuse support)

8% of the parents requested longer class times and/or additional classes and programs to support what they learned.

Parent Comments: Suggestions

10% Suggestions regarding more information around communication, parental stress, help with teens, information on substance abuse, updated information on drugs, opioids, statistics, anger management

10% had suggestions regarding the **facilitator and** delivery of material: focus more on issues, interact more with participants, make it comfortable, put more enthusiasm in class, make sure everyone understands.

6% of suggestions were regarding the **videos/DVDs/Visuals**: Improve quality of videos and provide videos in Spanish, purchase/provide.

5% of suggestions were regarding need for **more time** in the classes.

5% of suggestions were related to the platform used (virtual vs in-person).

How the Program Affected Parents

How has this program affected you as a parent and how you are using it in your family?	% of 276 Comments
RISK / PROTECTIVE FACTORS:	
Parent-Child Communication	29%
Specific Parent Skills/Patience/Family Management	12%
Knowledge of/Prevention of Substance Use	5%
Family Bonding/Cohesion/Involvement	4%
Parental Stress	2%
Trauma/Resilience	2%
Family Conflict/Discipline	1%
Family Functioning	<1%
Youth Stress/Peer Support	<1%

How the Program Affected Parents

How has this program affected you as a parent and	% of 276
how you are using it in your family?	Comments
GENERAL COMMENT TOPICS:	
Comments indicating it was a "very good program"/learned many	
things	18%
Class characteristics	8%
Being a better parent/grandparent in general	6%
Need to practice what was learned	5%
More classes/more time/more information/more follow-up	2%
Working with Teens	1%
Knowing they are not alone/testimonies	<1%
Will share information with others	<1%
Have seen improvement	<1%

Recommendations

- Year 3, COVID continued to have an impact on recruitment, enrollment, scheduling, and the implementation of programs and community events. It is recommended that agencies ask the parents during recruitment what they prefer for the delivery of the program. It may be possible to even offer a hybrid approach where parents participate in both in-person and virtual classes.
- It is evident by reviewing the comments that most of the grantees are actively implementing TIC throughout their programs and their work with parents, youth, and community members. However, only eight agencies have any type of measure of the impact of their programs on mitigating the risk of trauma. It is recommended that more programs develop an objective to measure the impact of their TIC approaches in their programs.

Recommendations Continued...

- Grantees also cited high dropout rate for parents who enroll in the program, but then don't attend the class. Grantees should use the quarterly check-in calls to discuss strategies to address recruitment and participation challenges.
- Parent comments continue to request more class time and longer classes and more classes. They also are requesting support external to the class (i.e., support groups, spousal supports, more resources in the community for families, behavioral health, counseling, and substance abuse support). These options should be considered by the grantees to reinforce the work done by the parents in the class. Parents commented that their youth are already using substances, so they need support beyond prevention.
- The Parents Commission funds programs that increase and enhance parental involvement and increase education about the serious risks and public health problems caused by the abuse of alcohol and controlled substances. There continues to be a reduction in the number of programs providing "parent" programs with their Parents Commission grants. More youth than adults are receiving direct services in the grantees' programs. In Year 2, 23,256 youth were served versus 18,161 adults. In Year 3, 26,702 youth were served versus 6,735 adults.
- It is recommended that grantees review the target risk and protective factors that are a priority for the Parents Commission funding and select evidence-based /evidence informed curricula and write outcome objectives that will target these factors.

Thank you!

